

Week 3 <u>U5/U6</u>

Comfort On The Ball



Ownership · Teamwork · Leadership · Respect

Dribbling – Asteroid Dribble

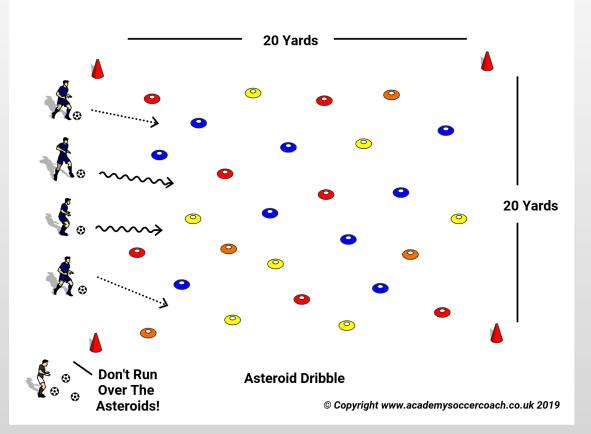
Grid 20 x 20 Yards

- Start without soccer balls
- Lay down cones in the grid.
- Players need to get to the other side without touching any cones
- Add soccer balls, if they hit an "Asteroid" they need to make a crash sound and keep going

Possible Coaching Points

Avoid hitting other players Avoid hitting "Asteroids" Use both feet if you can

Guided Question - How Do I Know Where To Go Next To Make Sure I Don't Hit An Asteroid?







Dribbling – Individual Gates



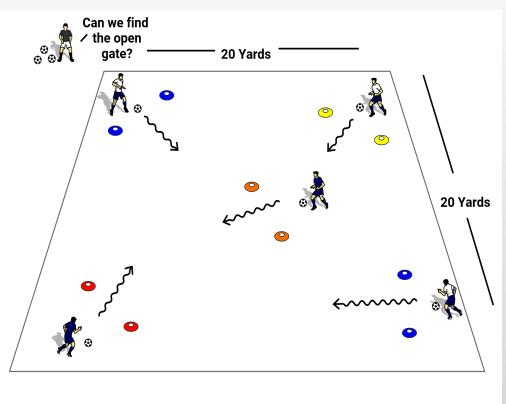
Grid 20 x 20 Yards

- Begin without soccer balls and encourage players to go through gates in different ways (run, jump, backwards)
- Add soccer balls
- Play short rounds. Have players yell out the number of gates they dribbled through. Then try to beat that number
- Progress to doing a move through a gate. (Pull back, step over etc..)

Possible Coaching Points

Use all part of the feet to maintain control of the ball Vision – Where is the open gate? Be creative with surfaces of foot

Guided Question – I Wonder How I Can Get Through More Gates Next Time?



Gates - Individual / Speed

© Copyright www.academysoccercoach.co.uk 2019



Dribbling - Ships Across The Ocean





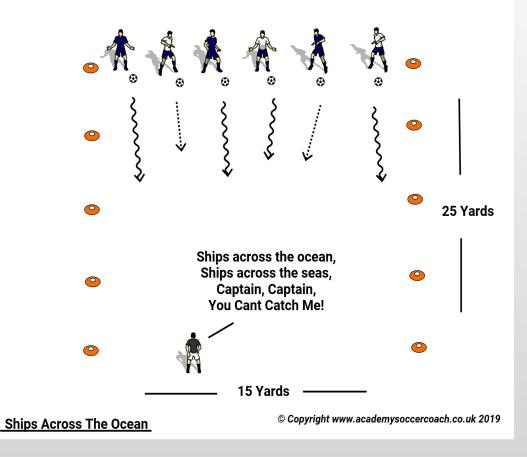
Grid 15 x 25 yards

- All players on end line without ball.
- Coach in the middle.
- Players sing "Ships across the Ocean, Ships across the Sea. Captain, Captain You Can't Catch ME!!!
- Players run to the far end line.
- If player is tagged join the coach.
- Add soccer balls. Look to put foot on the ball to tag player.

Possible Coaching Points

- This is a Target game
- Encourage change of direction and speed
- Keep the ball close
- Keep balance
- Vision up and around the field

Guided Question – I wonder how you can tell where the Captain is? Can anyone show me how to change direction?





3 v 3 Game **Play - Practice - Play**

Salvo Soccer Club utilizes the Play -*Practice – Play* model that is supported by U.S. Soccer.

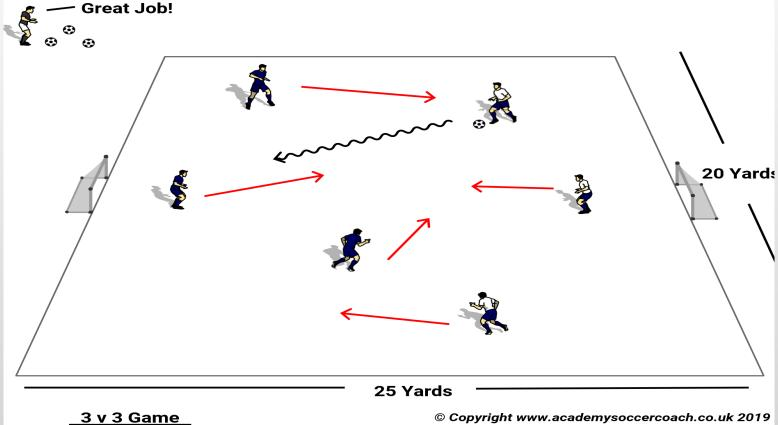
U5/U6 Practice Model

5-10 minutes of Scrimmage to start 20+ minutes of activities 30 minutes Scrimmage with another team

Keep games to 3v3 to maximize opportunities on the ball for players.

Split your team with the other coach and run side by side games.

Rotate players to keep games competitive.



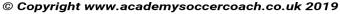






Diagram Details



